

TI-P403-96

AB Issue 2

Model 556/TF56-N Turbidity Monitoring System

Description

The Turbidity Monitoring System consists of a TF56-N Turbidimeter and a 556 Converter designed to continuously monitor for oil and grease contamination in make-up water and condensate circulated back to the boiler feedwater system. It can also be used to monitor the supply from mains raw water, demineralisation and reverse osmosis water treatment plants.

The turbidimeter is a precise, dual channel, scattered light turbidity monitor that uses light in the visible range (VIS) and Near Infrared Range (NIR) from 400 to 1100 nm. A precisely defined constant light beam penetrates the fluid medium and the light scattered from any particles (trace suspended solids, undissolved liquids or gas bubbles) in the medium is detected by four hermetically sealed silicon photodiodes at an angle of 11°. Simultaneously the unscattered light is detected by a reference photodiode. This unique dual channel design compensates for colour and disturbances in the medium. The sensor can measure very low particle sizes and concentrations.

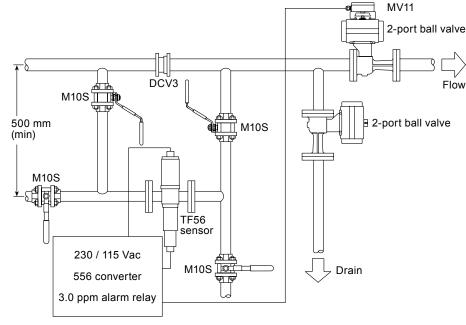
The converter has four fixed and one variable measuring range calibrated in ppm, providing continuous, real-time monitoring of a fluid medium's turbidity. A 3-digit LED indicator displays turbidity as a percentage of the selected measuring range. Two independent set points and a 0-20 mA or 4-20 mA output are provided by the converter for alarms and real-time remote display of turbidity monitoring. An additional failsafe relay output is built in for remote sensing of converter lamp or power failure.

Principle features:

- Real-time process monitoring.
- 2 independent alarm set points.
- Failsafe relay.
- 3-digit LED display.
- 0 20 or 4 20 mA output.
- Dual channel compensation design.
- Low maintenance.
- CIP/SIP compatible.
- Compact dimensions.
- Reliable, cost effective measurement.

Associated products:

- MS10 isolating ball valve.
- DCV3 check valve.
- Ball valve actuator (BVA).
- M21 two-port ball valve.
- MV solenoid valve for BVA.
- Three-port QL valve.



Recommended installation for the 556/TF56-N turbidity monitoring system

Requirements

Many countries ensure the protection and safe operation of boiler equipment, buildings and personnel through Legislation and Standards. For example shell boilers operated in the European Community must comply with requirements of the harmonised standard EN 12953 that specifies maximum contamination levels for boilers operated unsupervised for periods of 24 or 72 hours.

Function

To protect the boiler feedwater system from oil and grease contamination, the Turbidity Monitoring System has two independent alarm set points:

- Alarm 1 can be set to divert and discharge contaminated water above 3.0 ppm to a blowdown vessel or directly to drain.
- Alarm 2 can be set to shut down the boiler if contamination level rises above 5.0 ppm.

Diversion of contaminated supplies may be achieved with two 2-port ball valves with a 1/4 turn actuator or a 3-port actuated valve.

Spare parts

For available spares and options please contact your local Spirax Sarco representative.

Technical data

TF56-N Turbidimeter

Material Sensor body stainless steel 316 Ti, 1.4571 Line size DN25 Process connection DIN flange (EN 1092). Gaskets Viton seals Windows Sapphire Optical path length 40 mm Process pressure 10 bar Continuous process temperature 0°C to +100°C (+32°F to 212°F) Peak process temperature +120°C (+248°F) for maximum duration of 15 minutes/day. Ambient temperature 0°C to +40°C (+32°F to 104°F) Air purge Connections available as standard. Light source Incandescent tungsten lamp: 5.0 Vdc, 775 mA (typical life span 3 to 5 years). Wave lengths 400 nm - 1100 nm Detector Silicon photodiodes hermetically sealed. Calibration Basic calibration in ppm (DE), FTU, EBC Measuring range - 0 - 25 to 500 ppm (DE) - 0 - 10 to 200 FTU - 0 - 2.5 to 50 EBC Resolution < ± 0.5% of respective measuring range Repeatability < ± 1% of respective measuring range Repeatability < ± 1% of respective measuring range Linearity < ± 2% with standard solution Protection All optical parts protected acc		nameter
Process connection Gaskets Viton seals Windows Sapphire Optical path length Process pressure Continuous process temperature Peak process temperature Peak process temperature Porcess temperature Peak process temperature Continuous process temperature Peak process temperature Porcess temperature Continuous process temperature Peak process temperature Connections ovaliable as standard. Ambient temperature Connections available as standard. Light source Incandescent tungsten lamp: 5.0 Vdc, 775 mA (typical life span 3 to 5 years). Wave lengths 400 nm – 1100 nm Detector Silicon photodiodes hermetically sealed. Calibration Basic calibration in ppm (DE), FTU, EBC Any measuring range between - 0 – 25 to 500 ppm (DE) - 0 – 10 to 200 FTU - 0 – 2.5 to 50 EBC Resolution Repeatability < ± 1% of respective measuring range Linearity Specific to application, < ± 2% with standard solution Protection All optical parts protected according to IP65 Cable length 5.0 m (16 ft) VA-plug-protection special ultra-shielded cable sets.	Material	Sensor body stainless steel 316 Ti, 1.4571
connection DIN flange (EN 1092). Gaskets Viton seals Vindows Sapphire 40 mm Process pressure 10 bar Continuous process temperature Peak process temperature 15 minutes/day. Ambient temperature Air purge Connections available as standard. Light source Incandescent tungsten lamp: 5.0 Vdc, 775 mA (typical life span 3 to 5 years). Wave lengths 400 nm – 1100 nm Detector Silicon photodiodes hermetically sealed. Calibration Basic calibration in ppm (DE), FTU, EBC Any measuring range between - 0 – 25 to 500 ppm (DE) - 0 – 10 to 200 FTU - 0 – 2.5 to 50 EBC Resolution Repeatability < ± 1% of respective measuring range Linearity Specific to application, < ± 2% with standard solution Protection All optical parts protected according to IP65 Cable length 5.0 m (16 ft) VA-plug-protection available 40 mm 40 mm 40 mm 6°C to +40°C (+32°F to 212°F) For maximum duration of 15 minutes/day. 4120°C (+248°F) for maximum duration of 15 minutes/day. 4120°C (+248°F) for maximum duration of 15 minutes/day. 4120°C (+248°F) for maximum duration of 15 minutes/day. 4120°C (+32°F to 212°F) 4120°C (+32°F to 104°F) 4	Line size	DN25
Optical path length 40 mm Process pressure 10 bar Continuous process temperature 0°C to +100°C (+32°F to 212°F) Peak process temperature 15 minutes / day. Ambient temperature 0°C to +40°C (+32°F to 104°F) Air purge Connections available as standard. Light source Incandescent tungsten lamp: 5.0 Vdc, 775 mA (typical life span 3 to 5 years). Wave lengths 400 nm – 1100 nm Detector Silicon photodiodes hermetically sealed. Calibration Basic calibration in ppm (DE), FTU, EBC Any measuring range between - 0 – 25 to 500 ppm (DE) - 0 – 10 to 200 FTU - 0 – 2.5 to 50 EBC Resolution < ± 0.5% of respective measuring range Repeatability < ± 1% of respective measuring range Linearity Specific to application, < ± 2% with standard solution Protection All optical parts protected according to IP65 Cable length 5.0 m (16 ft) VA-plug-protection special ultra-shielded cable sets.		DIN flange (EN 1092).
Optical path length Process pressure 10 bar Continuous process temperature Peak process temperature Peak process temperature Peak process temperature 15 minutes / day. Ambient temperature Air purge Connections available as standard. Light source Incandescent tungsten lamp: 5.0 Vdc, 775 mA (typical life span 3 to 5 years). Wave lengths 400 nm – 1100 nm Detector Silicon photodiodes hermetically sealed. Calibration Basic calibration in ppm (DE), FTU, EBC Any measuring range between - 0 – 25 to 500 ppm (DE) - 0 – 10 to 200 FTU - 0 – 2.5 to 50 EBC Resolution Repeatability Linearity Specific to application, < ± 2% with standard solution Protection All optical parts protected according to IP65 Cable length VA-plug-protection special ultra-shielded cable sets.	Gaskets	Viton seals
Process pressure 10 bar	Windows	Sapphire
Continuous process temperature Peak process temperature Peak process temperature Peak process temperature Ambient temperature Connections available as standard. Light source Light source Light source Incandescent tungsten lamp: 5.0 Vdc, 775 mA (typical life span 3 to 5 years). Wave lengths 400 nm – 1100 nm Detector Silicon photodiodes hermetically sealed. Calibration Basic calibration in ppm (DE), FTU, EBC Any measuring range between - 0 – 25 to 500 ppm (DE) - 0 – 10 to 200 FTU - 0 – 2.5 to 50 EBC Resolution Repeatability - ± 1% of respective measuring range Linearity Specific to application, - ± 2% with standard solution Protection All optical parts protected according to IP65 Cable length VA-plug-protection special ultra-shielded cable sets.		40 mm
process temperature Peak process temperature +120°C (+248°F) for maximum duration of 15 minutes/day. Ambient temperature O°C to +40°C (+32°F to 104°F) Air purge Connections available as standard. Light source Incandescent tungsten lamp: 5.0 Vdc, 775 mA (typical life span 3 to 5 years). Wave lengths 400 nm – 1100 nm Detector Silicon photodiodes hermetically sealed. Calibration Basic calibration in ppm (DE), FTU, EBC Any measuring range between - 0 – 25 to 500 ppm (DE) - 0 – 10 to 200 FTU - 0 – 2.5 to 50 EBC Resolution Repeatability < ± 1% of respective measuring range Linearity Specific to application, < ± 2% with standard solution Protection All optical parts protected according to IP65 Cable length VA-plug-protection special ultra-shielded cable sets.		10 bar
Ambient temperature 0°C to +40°C (+32°F to 104°F) Air purge Connections available as standard. Light source Incandescent tungsten lamp: 5.0 Vdc, 775 mA (typical life span 3 to 5 years). Wave lengths 400 nm – 1100 nm Detector Silicon photodiodes hermetically sealed. Calibration Basic calibration in ppm (DE), FTU, EBC Any measuring range between - 0 – 25 to 500 ppm (DE) - 0 – 10 to 200 FTU - 0 – 2.5 to 50 EBC Resolution < ± 0.5% of respective measuring range Repeatability < ± 1% of respective measuring range Linearity Specific to application, < ± 2% with standard solution Protection All optical parts protected according to IP65 Cable length 5.0 m (16 ft) VA-plug-protection special ultra-shielded cable sets.	process	0°C to +100°C (+32°F to 212°F)
temperature Air purge Connections available as standard. Light source Incandescent tungsten lamp: 5.0 Vdc, 775 mA (typical life span 3 to 5 years). Wave lengths 400 nm – 1100 nm Detector Silicon photodiodes hermetically sealed. Calibration Basic calibration in ppm (DE), FTU, EBC Any measuring range between - 0 – 25 to 500 ppm (DE) - 0 – 10 to 200 FTU - 0 – 2.5 to 50 EBC Resolution Repeatability < ± 1% of respective measuring range Linearity Specific to application, < ± 2% with standard solution Protection All optical parts protected according to IP65 Cable length VA-plug- protection Source (+32°F to 104°F) ### Connections available as standard. ### Connections available as standard. ### Connection special ultra-shielded cable sets.	•	,
Light source Incandescent tungsten lamp: 5.0 Vdc, 775 mA (typical life span 3 to 5 years). Wave lengths 400 nm – 1100 nm Detector Silicon photodiodes hermetically sealed. Calibration Basic calibration in ppm (DE), FTU, EBC Any measuring range between - 0 – 25 to 500 ppm (DE) - 0 – 10 to 200 FTU - 0 – 2.5 to 50 EBC Resolution Repeatability < ± 0.5% of respective measuring range Repeatability Specific to application, < ± 2% with standard solution Protection All optical parts protected according to IP65 Cable length 5.0 m (16 ft) VA-plug- protection special ultra-shielded cable sets.		0°C to +40°C (+32°F to 104°F)
Wave lengths 400 nm – 1100 nm Detector Silicon photodiodes hermetically sealed. Calibration Basic calibration in ppm (DE), FTU, EBC Any measuring range between - 0 – 25 to 500 ppm (DE) - 0 – 10 to 200 FTU - 0 – 2.5 to 50 EBC Resolution < ± 0.5% of respective measuring range Repeatability < ± 1% of respective measuring range Linearity Specific to application, < ± 2% with standard solution Protection All optical parts protected according to IP65 Cable length 5.0 m (16 ft) VA-plug-protection special ultra-shielded cable sets.	Air purge	Connections available as standard.
Detector Silicon photodiodes hermetically sealed. Calibration Basic calibration in ppm (DE), FTU, EBC Any measuring range between - 0 - 25 to 500 ppm (DE) - 0 - 10 to 200 FTU - 0 - 2.5 to 50 EBC Resolution Repeatability < ± 0.5% of respective measuring range Repeatability Linearity Specific to application, < ± 2% with standard solution Protection All optical parts protected according to IP65 Cable length 5.0 m (16 ft) VA-plug-protection special ultra-shielded cable sets.	Light source	
Calibration Basic calibration in ppm (DE), FTU, EBC Any measuring range between - 0 - 25 to 500 ppm (DE) - 0 - 10 to 200 FTU - 0 - 2.5 to 50 EBC Resolution < ± 0.5% of respective measuring range Repeatability < ± 1% of respective measuring range Linearity Specific to application, < ± 2% with standard solution Protection All optical parts protected according to IP65 Cable length 5.0 m (16 ft) VA-plug- protection special ultra-shielded cable sets.	Wave lengths	400 nm – 1100 nm
Any measuring range between - 0 - 25 to 500 ppm (DE) - 0 - 10 to 200 FTU - 0 - 2.5 to 50 EBC Resolution	Detector	Silicon photodiodes hermetically sealed.
Measuring range - 0 - 25 to 500 ppm (DE) - 0 - 10 to 200 FTU - 0 - 2.5 to 50 EBC Resolution < ± 0.5% of respective measuring range Repeatability < ± 1% of respective measuring range Linearity Specific to application, < ± 2% with standard solution Protection All optical parts protected according to IP65 Cable length 5.0 m (16 ft) VA-plug-protection special ultra-shielded cable sets.	Calibration	Basic calibration in ppm (DE), FTU, EBC
Repeatability < ± 1% of respective measuring range Linearity Specific to application, < ± 2% with standard solution Protection All optical parts protected according to IP65 Cable length 5.0 m (16 ft) VA-plug- protection special ultra-shielded cable sets.		- 0 – 25 to 500 ppm (DE) - 0 – 10 to 200 FTU
Linearity Specific to application, < ± 2% with standard solution Protection All optical parts protected according to IP65 Cable length 5.0 m (16 ft) VA-plug- protection special ultra-shielded cable sets.	Resolution	$<$ \pm 0.5% of respective measuring range
c ± 2% with standard solution Protection All optical parts protected according to IP65 Cable length 5.0 m (16 ft) VA-plug-protection special ultra-shielded cable sets.	Repeatability	< ± 1% of respective measuring range
Cable length 5.0 m (16 ft) VA-plug- protection special ultra-shielded cable sets.	Linearity	
VA-plug- protection special ultra-shielded cable sets.	Protection	All optical parts protected according to IP65
protection special ultra-shielded cable sets.	Cable length	5.0 m (16 ft)
Certificates ISO 9001:2000, PED, CE, HPO		special ultra-shielded cable sets.
	Certificates	ISO 9001:2000, PED, CE, HPO

Turbidimeter options

Flange specification	- ASME flange Class 150.
High temperature Turbidimeter: TF56-HT	- Continuous: -20°C to +190°C (-4°F to +374°F)
	 Peak: -20 to +210°C (-4°F to +410°F) for maximum duration of 15 minutes/day.
Process connection	- ASME: 1"

556 Converter

Enclosure material	Aluminium
Mounting plate	W19 mounting assembly: For 482.6 mm (19") rack mounting (front IP40, rear IP20), 3HE / 21TE
Dimensions	106 x 116 x 190 mm deep (4.18" x 4.57" x 7.49" deep)
Weight	2.0 kg
Display	 1 digital display, 3-digits, LED, height 7 mm 1 LED: power on (red) 1 LED: Zero (green) 5 LED: Range (yellow) 2 LED: Alarms 1 (red) and Alarm 2 (red) 1 LED: Lamp or system failure (red)
Measuring range	Factory set: 0 – 25 ppm, 0 - 50 ppm, 0 – 100 ppm, 0 – 250 ppm, 0 – 500 ppm, Variable range: 0 – 25500 ppm
Resolution	< ± 0.5% of respective measuring range.
Repeatability	< ± 1% of respective measuring range
Linearity:	Specific to application, < ± 2% with standard solution
Response time	1 second
Power supply	Selectable 115 / 230 Vac at 50 / 60 Hz
Power consumption	30 VA
Cable length	5.0 m (16 ft)
mA output	0 – 20 or 4 – 20 mA (load: 0 – 500 Ohm) galvanically isolated (> 500 Vdc)
Alarm output	2 independent adjustable SPDT relays.
Failsafe	1 SPDT relay to alarm in case of lamp or system failure (active)
Ambient temperature	In operation 0°C to +50°C (+32°F to +122°F)
	Storage temperature: -20°C to +70°C (-4°F to +158°F)
Requirements	EN 61010-1 / 202-08 / class 1
Certificates	ISO 9001:2000, GS, CE

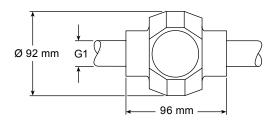
Converter options

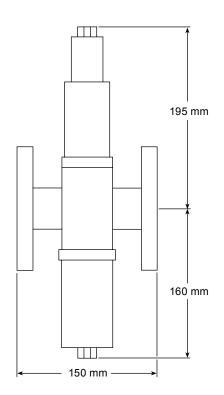
Power supply	24 Vac/dc at 50/60 Hz
Housing	- B19-21 Housing: ABS plastic IP66 (1 converter)
	- B19-42 Housing: ABS plastic IP66 (2 converters)
	S19-42 Housing: Stainless steel, IP65 (2 converters)
Cable lengths	Metric: 10, 20, 35, 50, up to maximum of 250 m Imperial: 33, 66, 115, 164 ft, up to a maximum of 820 ft
Alternative cable connectors	Rigid stainless steel connector.

Dimensions/weights (approximate) in mm and kg

TF56-N Turbidimeter

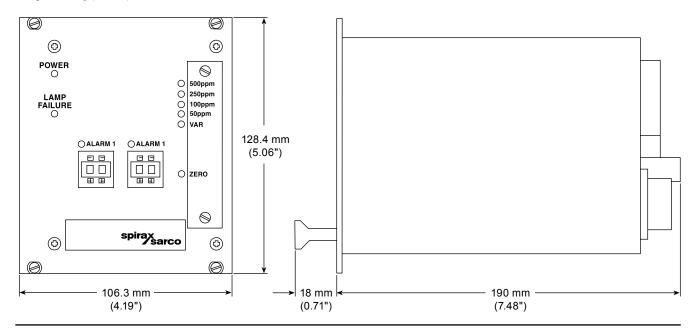
Weight: 4.0 kg (8.8 lbs)





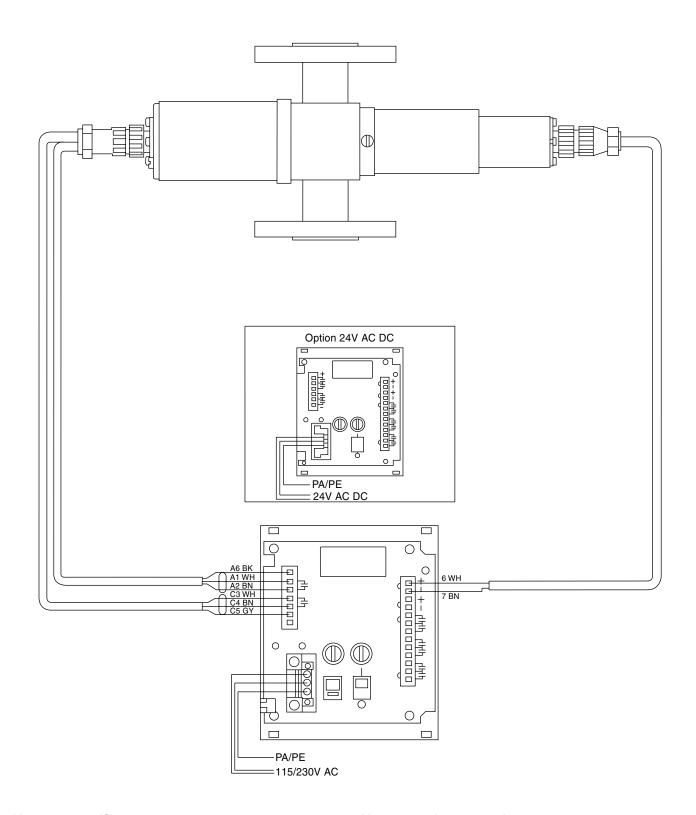
556 Converter

Weight: 2.0 kg (4.4 lbs)



Safety information, installation and maintenance

Warning: This document does not contain sufficient information to install the system safely. The system operates at a potentially fatal mains voltage. Before attempting to install the system read the Instruction Manual supplied with the equipment.



How to specify

Spirax Sarco dual-channel scatter light turbidity monitoring system

How to order example

1 off Spirax Sarco Model 556/TF56-N turbidity monitoring system.