

SPIRA-TROL

TI-P375-01

CH Issue 3

ISO 9001

1/2" to 4"

ASME (ANSI) Two-port KEA, KFA and KLA Control Valves

SPIRA-TROL is a range of two-port single seat globe valves with cage retained seats conforming to ASME (ANSI) standards. These valves are available in three body materials in sizes ranging from 1/2" to 4". When used in conjunction with a pneumatic or electric linear actuator they provide modulating control or on/off service.

SPIRA-TROL valve characteristic - options:

KEA	Equal percentage (E) - Suitable for most modulating process control applications providing good control at all flowrates.						
KFA	Fast opening (F) - For on/off applications only.						
KLA	Linear (L) - Primarily for liquid flow control where the differential pressures across the valve is constant.						

Important note: Throughout this document, reference has been made to the standard KEA control valve. With the exception of trim type, the KEA, KFA and KLA control valves are identical.

SPIRA-TROL valve options:

	PTFE chevron seals	Standard					
	Graphite packing	High temperature applications					
Stem sealing	Bellows / graphite secondary seals (D)	Zero emissions and high temperature applications					
	Bellows / PTFE (B)	Zero emissions					
	Bellows / graphite (C)	Zero emissions and High temperature applications					
	Matalia	431 stainless steel - standard					
	Metal-to-metal	316L stainless steel					
Seating	Soft seating	Up to 392°F: PTFE for Class VI shut-off Up to 482°F: PEEK for Class VI shut-off					
	Hard facing	316L stainless steel with Stellite 6 facing - for more arduous applications					
Bonnet type	Standard bonnet						
Bornier type	Extended bonnet for large pipe lagging or hot / cold applications						
Trim	Standard						
	Low noise						
CDIDA TDO	I have nearly control	l valvas aus sammatible viith the					

SPIRA-TROL two-port control valves are compatible with the following actuators and positioners:

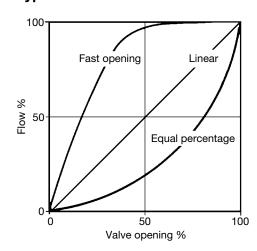
Electric	EL3500, EL5600 and EL7200 series
Pneumatic	PN1000 and PN9000 series
	PP5 (pneumatic) or EP5 (electropneumatic)
Danitianana	ISP5 (intrinsically safe electropneumatic)
Positioners	SP200is, SP400 and SP500 (microprocessor based electropneumatic)
	SP300 (digital communications)

Refer to the relevant Technical Information sheet for further details.

Technical data

Plug desi	gn	Parabolic
Leakage	Metal-to-metal	ASME (ANSI) Class IV
Leakaye	Soft seal	ASME (ANSI) Class VI
Rangeabi	ility	Equal % and linear 50:1
T	1/2" to 2"	3/4"
Travel	2½" to 4"	13/16"

Typical flow characteristic curves



Sizes and pipe connections

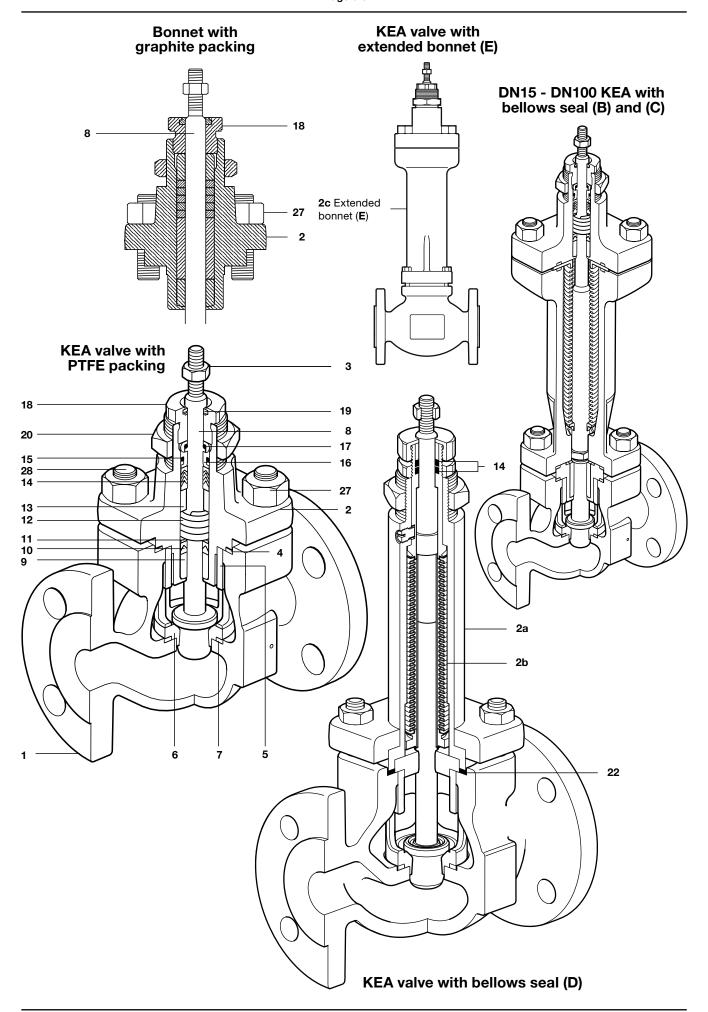
Type	Body material	Connections	Size range
KEA41	Carbon steel		
KEA61	Stainless steel	Screwed NPT	1/2", 3/4", 1", 11/4", 11/2" and 2"
KEA71	Ductile iron		
KEA42	Carbon steel	Octobrological	1/ 3/ 1 11/ 11/ and O
KEA62	Stainless steel	Socket weld	½", ¾", 1", 1¼", 1½" and 2"
KEA43	Carbon steel	Flanged ASME (ANSI) 300	1/2" and 3/4" (KEA43 and KEA63 only), 1", 11/2", 2", 21/2", 3" and 4"
KEA63	Stainless steel	I langed ASIVIL (ANSI) 300	Notes:
KEA73	Ductile iron	Flanged ASME (ANSI) 125 and 250	- The ½" and ¾" flanged sizes are not available in ductile iron.

Materials

Туре	No.	Part		Material
	1	Body		Cast steel ASTM A216 WCB
	-	Бойу	1/	
KEA41	2	Bonnet	½" to 2"	Forged steel ASTM A105N
KEA42			2½" to 4"	Cast steel ASTM A216 WCB
KEA43	2a	Bonnet extension		Cast steel ASTM A216 WCB
	2b	Bellows		Stainless steel
	3	Stem lock-nut		Stainless steel
	1	Body		Stainless steel ASTM A351 CF8M
KEA61	2	Bonnet		Stainless steel ASTM A351 CF8M
KEA62	2a	Bonnet extension		Stainless steel ASTM A351 CF8M
KEA63	2b	Bellows		Stainless steel
	3	Stem lock-nut		Stainless steel
	Τ.			0.11.
	1	Body		Stainless steel DIN GX5 CrNiMO 19-11-2 1.4408
	2	Bonnet		Stainless steel DIN GX5 CrNiMO 19-11-2 1.4408
LE63	2a	Bonnet extension		Stainless steel DIN GX5 CrNiMO 19-11-2 1.4408
	2b	Bellows		Stainless steel
	3	Stem lock-nut		Stainless steel
	2c	Extended bonnet		Stainless steel AISI 316L
	4	Bonnet gasket		Reinforced exfoliated graphite
	5	Seat retainer		Stainless steel 316L
	6	Valve seat ring		Stainless steel (see 'SPIRA-TROL valve options' on page 1)
	7	Seat gasket		Reinforced exfoliated graphite
	8	Valve plug and stem		Stainless steel (see 'SPIRA-TROL valve options' on page 1)
	9 *	Lower stem guide		Glass filled PTFE
	10	Lower stem wiper		PTFE
	11 *	Packing guard washer		Stainless steel 316L
	12 *	Spring		Stainless steel
	13	Packing spacer		Stainless steel 316L
	14 *	Chevron packing set		PTFE
All	15 *	Outer 'O' ring		Viton B
versions	16 *	Upper stem guide		Glass filled PTFE
using	17 *	Inner 'O' ring		Viton
PTFE	18	Gland nut		Stainless steel
seals	19	Scraper ring		PTFE
	20	Actuator clamp nut	KEA4_ and KEA7_	Plated carbon steel
		,	KEA6_	Stainless steel
	21	Bellows assembly		Stainless steel AISI 316Ti + 316L
	22	Bonnet extension gasket		Reinforced exfoliated graphite
	23	Top plate (used on bonnet		Stainless steel 316L
	24	Lower spindle bearing ho	using	Stainless steel 316L Stellite 6 Stellite 6
	25	Lower spindle bearing	tion nut	
	26	Spindle lock and anti-rota	KEA4_ and KEA7_	Stainless steel 316L Steel ASTM A914 Gr. 2H
	27	Bonnet nuts	KEA4_ and KEA7	Steel ASTM A914 Gr. 2H Steel ASTM A914 Gr. 8M
			KEA4_ and KEA7_	Steel ASTM A914 Gr. 6W
	28	Bonnet studs	KEA4_ and KEA7_	
			VEA0_	Steel ASTM A914 Gr. B8 M2

* Graphite packing

	9	Lippor and lawer stom swide	Stellite 6
	16	Upper and lower stem guide	Stellite 6
High	14	Grafoil packing	Graphite rings
High temperature	11		
packing	12		
pasamg	15	Not used	
	17		
	19		



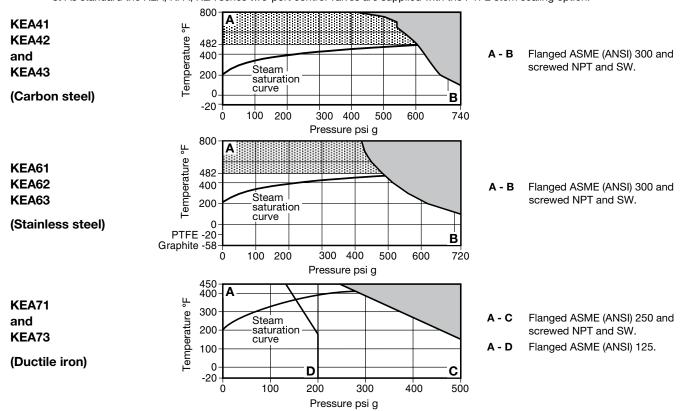
Pressure/temperature limits - Valve body

The product **must not** be used in this region.

Graphite stem sealing is required for use in this region

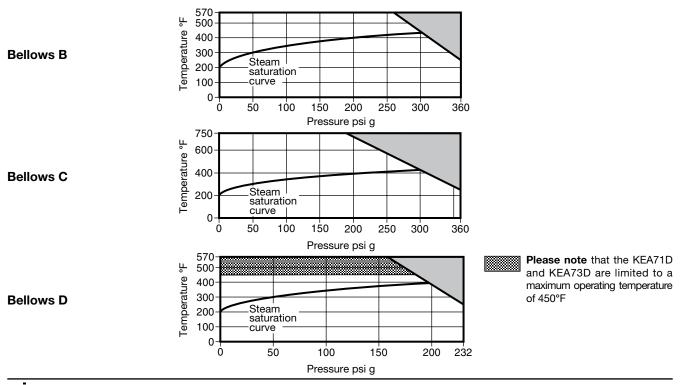
Notes: 1. Where the process fluid temperature is sub-zero and the ambient temperature is below +5°C, the external moving parts of the valve and actuator must be heat traced to maintain normal operation.

- 2. When selecting a valve with a bellows sealed bonnet, the pressure/temperature limits of the bellows must be read in conjunction with the valve pressure/temperature limits shown below.
- 3. As standard the KEA, KFA, KLA series two-port control valves are supplied with the PTFE stem sealing option.



Pressure/temperature limits - Bellows

Note: When selecting a valve with a bellows sealed bonnet, the pressure/temperature limits of the bellows must be read in conjunction with the valve pressure/temperature limits shown above.



Pressure/temperature limits

	KEA4_	ASM	E (ANSI) 300
Body design conditions	KEA6_	ASM	E (ANSI) 300
	KEA7_	ASM	E (ANSI) 250
	KEA4_	740 p	si g @ 100°F
Maximum design pressure	KEA6_	720 p	si g @ 100°F
	KEA7_	500 p	si g @ 150°F
	KEA4_		800°F
Maximum design temperature	KEA6_		800°F
	KEA7_		450°F
	KEA4_		-20°F
Minimum design temperature	KEA6_		-58°F
	KEA7_		-20°F
	Standard packing PTFE chevron		482°F
	PTFE soft seat (G)		392°F
	PEEK soft seat (K)		482°F
Maximum operating temperature	Graphite packing (H)		800°F
	Extended bonnet (E) with PTFE chevron		482°F
	Extended bonnet (E) with graphite packing		800°F
	Bellows (please see Bellows pressure/temperature rating sho	wn on page 5)	572°F
	KEA4_		-20°F
Minimum operating temperature	KEA6	PTFE packing	-20°F
willimum operating temperature	NEAU_	Graphite packing	-58°F
	KEA7_		-20°F
Maximum differential pressures:	See relevant actuator Technical Information sheet		
Maximum cold hydraulic test pressure of:	KEA4_		1100 psi g
Warning: If the valve is fitted with a	KEA6_		1100 psi g
bellows it must be removed if hydraulic	KEA7	ASME (ANSI) 125	300 psi g
testing is to be done.		ASME (ANSI) 250	750 psi g

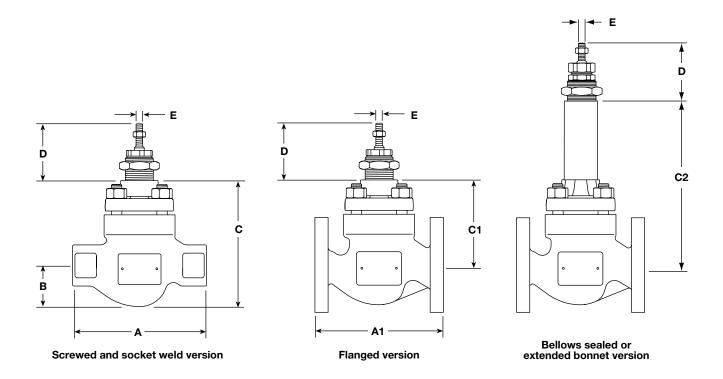
C_V values

			Nominal size								
Size			1/2"	3/4"	1"	11/4"	11/2"	2"	21/2"	3"	4"
Travel					3,	4"				1 3/16"	
		Equal %	5.0	7.5	12.0	16.0	30.0	45	75	120	190
	Full port	Linear	5.0	7.5	12.0	16.0	30.0	45	75	120	190
		Fast opening	5.0	7.5	12.0	16.0	32.0	50	88	136	210
	Reduced trim 1	Equal %	2.5	5.5	8.5	18.0	16.0	33	48	85	130
		Linear	2.5	5.5	8.5	12.0	18.0	33	48	85	130
Standard	Reduced trim 2	Equal %	1.8	2.5	6.0	8.5	13.0	18	36	50	90
trims	rieduced tiiii 2	Linear	1.8	2.5	6.0	8.5	13.0	18	36	50	90
	Reduced trim 3	Equal %	1.0	1.8	3.0	6.0	9.0	14	18	38	53
	Tieddoca tiiii o	Linear	1.0	1.8	3.0	6.0	9.0	14	18	38	53
			0.5	0.5	0.5	-	-	-	-	-	-
Micro flute			0.2	0.2	0.2	-	-	-	-	-	-
iidte			0.1	0.1	0.1	-	-	-	-	-	-

Travel	Travel			3⁄4"					1 3⁄16"		
	Full port	Equal %	4.6	7.0	9.3	14.0	23	31.0	64.0	73.0	104 5
		Linear	4.6	7.0	9.5	14.0					104.5
Low noise	Reduced trim 1	Equal %	4.0	5.8	7.0	11.5	15	17.5	40.5	46.5	69.5
trim		Linear									
	Reduced trim 2	Equal %	3.4	4.6	5.2	. n	8.0 8.5	9.0	34.5	38.0	40.5
		Linear	3.4			6.0					46.5

Dimensions for the SPIRA-TROL (approximate) in inches

	A Screwed	A1 Flanged		B Screwed S	-	C1 Flanged	C2		D	E
Valve size	NPT and SW	ASME 125	ASME 250 ASME 300	NPT and SW	NPT and SW	ASME 125 ASME 150 ASME 250 ASME 300	Extended bonnet	Bellows sealed bonnet		Thread
1/2"	61/2"	-	71/2"	13/4"	4"	4"	97 "	97 "		
3/4"	61/2"	-	71/2"	13/4"	4"	4"	97 "	97 "		
1"	7¾"	71/4"	73/4"	21/4"	4"	4"	97 "	97 "	22/11	
11/4"	81/2"	-	-	21/4"	53/16"	-	101/2"	101/2"	2¾"	M8
11/2"	91/4"	83/4"	91/4"	21/2"	53/16"	53/16"	101/2"	101/2"		
2"	101/2"	10"	101/2"	3"	53/16"	53/16"	101/2"	101/2"		
21/2"	-	101/2"	111/2"	-	-	7%"	141 "	141/2"		
3"	-	113/4"	121/2"	-	-	77/8"	141 "	141/2"	33/16"	M12
4"	-	13¾"	141/2"	-	-	81/2"	14¾"	15"		

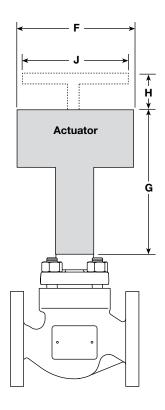


Weights for the SPIRA-TROL (approximate) in lbs

Valve size	KEA41 and KEA42 KEA61 and KEA62 KEA71	KEA43	KEA63	KEA73	Additional bellows and extended bonnet
1/2"	16	16	16	16	10
3/4"	16	18	18	18	10
1"	22	20	20	20	10
11/4"	25	31	31	29	12
11/2"	31	36	36	31	12
2"	33	38	40	38	12
21/2"	-	78	78	84	21
3"	-	86	89	91	21
4"	-	124	124	132	28

Dimensions / weights for the PN actuator range (approximate) in ins and lbs

Ashratausaus	_				Weight			
Actuator range	F	G	Н	J	Actuator	With handwheel		
PN1500 and PN2500	16"	46"	-	-	121.00	-		
PN1600 and PN2600	185/16"	46"	-	-	154.00	-		
PN9100E and variants	10%"	6 ¹¹ / ₁₆ "	23/16"	8%"	13.25	+ 13.00		
PN9100R and variants	10%"	611/16"	51/2"	8%"	13.25	+ 5.50		
PN9200E and variants	117⁄8"	11%"	23/16"	8%"	37.50	+ 15.75		
PN9200R and variants	11%"	11%"	51/2"	8%"	37.50	+ 8.50		
PN9320E and variants	12%"	15%16"	29/16"	13¾"	59.50	+ 15.75		
PN9320R and variants	12%"	15%16"	15%"	13¾"	59.50	+ 8.50		
PN9330E and variants	133/8"	15%16"	29/16"	13¾"	59.50	+ 15.75		
PN9330R and variants	133⁄8"	15%16"	15%"	13¾"	59.50	+ 8.50		



Dimensions / weights for the EL actuator range (approximate) in ins and lbs

Actuator range	F	G	Weight
EL3500	51/4" x 61/4"	91/2"	3
EL3500 SE	51/4" x 61/4"	11"	6
EL3500 SR	51/4" x 61/4"	11"	6
EL560_	7"	18"	10
EL561_	7"	18"	11
EL562_	7"	18"	12
EL563_	7"	20"	15
EL564_	8¾"	221/2"	22
EL565_	8¾"	31¾"	44
EL506_	61⁄4"	171⁄2"	19
EL7200 series	4"	18½"	6.5

Spare parts

SPIRA-TROL

The spare parts available are shown in solid outline. Parts drawn in broken line are not supplied as spares.

Note: When placing an order for spare parts please specify clearly the full product description as found on the label of the valve body, as this will ensure that the correct spare parts are supplied.

Available spares - KEA, KFA and KLA

Actuator clamping nut						
Gasket set (N	B, G					
Stem seal	PTFE chevrons	С				
	PTFE to Graphite conversion kit	C1				
	Graphite packing	C2				
*	Equal percentage trim (No gaskets supplied)	D, E				
Plug stem and seat kit	Fast opening trim (No gaskets supplied)	D1, E				
	Linear trim (No gaskets supplied)	D2, E				
PTFE or PEEK	Н					

^{*} Specify if reduced trim.

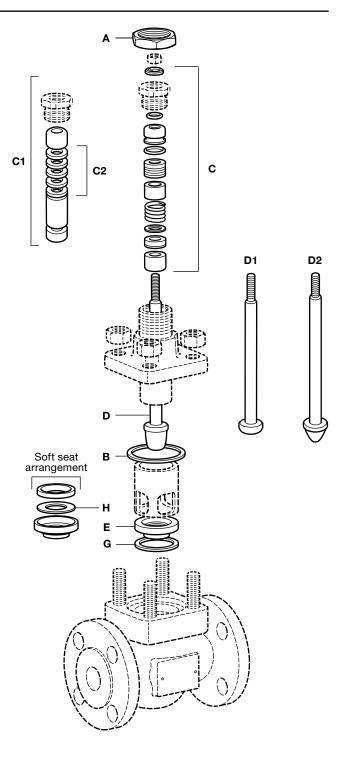
How to order spares

Always order spares by using the description given in the column headed 'Available spares', and state the size and type of valve including the full product description of the product.

Example: 1 - PTFE stem seal kit for a Spirax Sarco 1" SPIRA-TROL two-port KEA41 PTSUSS.2 C_V 12 control valve.

How to fit spares

Full fitting instructions are given in the Installation and Maintenance Instructions supplied with the spare.



Spare parts

SPIRA-TROL with bellows seal (Type B and C) DN15 to DN100

The spare parts available are shown in solid outline. Parts drawn in broken line are not supplied as spares.

Note: When placing an order for spare parts please specify clearly the full product description as found on the label of the valve body, as this will ensure that the correct spare parts are supplied.

Available spares - K and L series

	•	
Actuator clan	Α	
Gasket set (B	B, G	
Stem seal	PTFE chevrons	С
kits	PTFE to Graphite conversion kit	C1
	Graphite packing	C2
	* Equal percentage trim (No gaskets supplied)	D3, E
Plug stem and seat kit	Fast opening trim (No gaskets supplied)	D4, E
	Linear trim (No gaskets supplied)	D5, E
Bellow seal a	F	
PTFE soft sea	Н	

^{*}Specify if reduced trim.

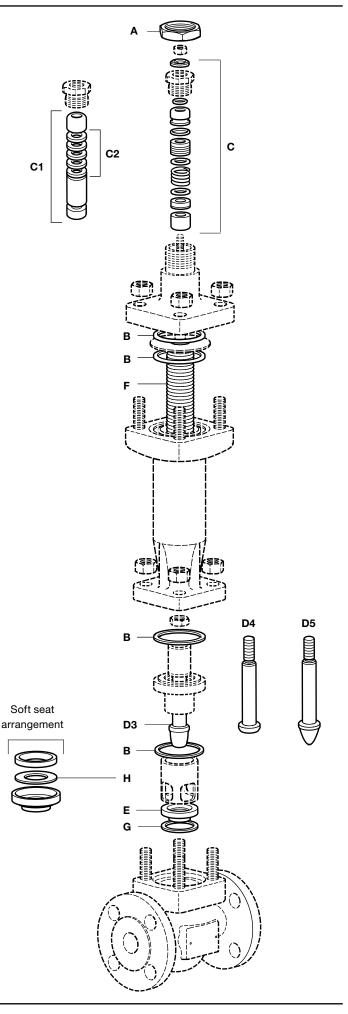
How to order spares

Always order spares by using the description given in the column headed 'Available spares', and state the size and type of valve including the full product description of the product.

Example: 1 - PTFE stem seal kit for a Spirax Sarco 1" SPIRA-TROL two-port KEA41B TSUSS.2 C_V 12 control valve.

How to fit spares

Full fitting instructions are given in the Installation and Maintenance Instructions supplied with the spare.



Spare parts

SPIRA-TROL with bellows seal (Type D)

The spare parts available are shown in solid outline. Parts drawn in broken line are not supplied as spares.

Note: When placing an order for spare parts please specify clearly the full product description as found on the label of the valve body, as this will ensure that the correct spare parts are supplied.

Available spares - KEA_B, KFA_B and KLA_B

Actuator clamping nut							
Gasket set (Bellows sealed)							
Stem seal kit Graphite secondary seal and gasket set							
,	Equal percentage trim (No gaskets supplied)	D3, E					
Plug stem and seat kit	Fast opening trim (No gaskets supplied)	D4, E					
	Linear trim (No gaskets supplied)	D5, E					
Bellows seal assembly							
PTFE or PEEK soft seat seal							

^{*} Specify if reduced trim.

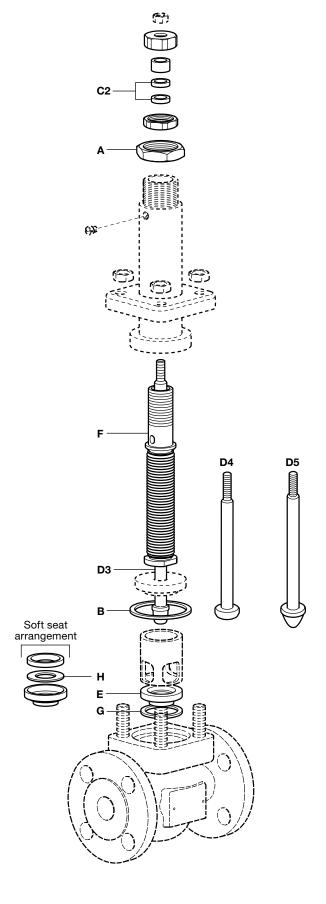
How to order spares

Always order spares by using the description given in the column headed 'Available spares', and state the size and type of valve including the full product description of the product.

Example: 1 - PTFE stem seal kit for a Spirax Sarco 1" SPIRA-TROL two-port KEA41B TSUSS.2 C_V 12 control valve.

How to fit spares

Full fitting instructions are given in the Installation and Maintenance Instructions supplied with the spare.



SPIRA-TROL selection guide: Valve size 1/2", 3/4", 1", 11/4", 11/2", 2", 21/2", 3" and 4" 1" Valve series K = K series 2-port control valve E = Equal percentage Valve characteristic F = Fast opening L = Linear Design code A = ASME (ANSI)T = Flow over plug (not available for low noise trim) Flow direction Blank = Flow under plug 4 = Carbon steel **Body material** 6 = Stainless steel 7 = Ductile 1 = Screwed 3 Connections 2 = Socket weld (Not available for body material 7, Ductile) 3 = Flanged P = PTFEB = Bellows / PTFE chevron seals Р Stem sealing C = Bellows / Graphite seals D = Bellows / graphite secondary seal H = Graphite T = 431 stainless steel G = PTFE soft seat Т Seating K = PEEK soft seat S = 316L stainless steel W = 316L with stellite 6 facing S = Standard trim S Type of trim P = Low noise cage U = Unbalanced Trim balancing U S = Standard s **Bonnet type** E = Extended (not available if bellows seal selected) **Bolting** S = Standard s .2 **Series** 2 = .2C_V 10 C_{v} To be specified Flanged ASME 300 Connection type To be specified

Selection example:

1"	- K	E	Α	4	3	Р	Т	S	U	S	S	.2	- Cv 10	-	Flanged ASME 300

How to order

 $\textbf{Example:} \ 1 \ \text{off Spirax Sarco 1" SPIRA-TROL KEA43PTSUSS.2 } \ C_V 10 \ \text{two-port control valve having flanged ASME 300 connections.}$