Spirax SPIRA-TROL 6" and 8"

KEA, KFA and KLA Two-port Control Valves

Description

SPIRA-TROL is a range of two-port single seat globe valves with cage retained seats conforming to ASME standards. These valves are available in three body materials in sizes 6" and 8". When used in conjunction with a pneumatic or electric linear actuator they provide characterised modulating or on/off control.

SPIRA-TROL valve characteristic - options:

KEA	Equal percentage modified (E) - Suitable for most modulating process control applications providing good control at all flowrates.
KFA	Fast opening (F) - For on/off applications only.
KLA	Linear (L) - Primarily for liquid flow control where differential pressure across the valve is constant.

Important note: Throughout this document, reference has been made to the standard KEA control valve. With the exception of trim type, the KEA, KFA and KLA control valves are identical.

SPIRA-TROL valve options:

Stem sealing	PTFE seals	Standard
	Graphite packing	High temperature applications
	Metal-to-metal	431 stainless steel - standard
Seating	Soft seating	PTFE for tight shut-off
	Hard facing	316L stainless steel with Stellite 6 facing - for more arduous applications
Bonnet type	Standard bonnet	
Trim	Standard trim	
	Low noise cage	

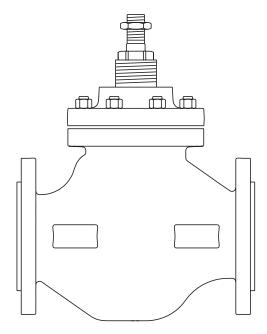
SPIRA-TROL two-port control valves are compatible with the following actuators and positioners:

Electric	EL5600 series
Pneumatic	PN1000, PN9400 and TN2000
	PP5 (pneumatic) or EP5 (electropneumatic)
Positioners	ISP5 (intrinsically safe electropneumatic)
Positioners	SP200is and SP200
	(microprocessor based electropneumatic)
	SP300 (digital communications)

Refer to the relevant Technical Information sheet for further details.

Sizes and pipe connections

Type range	Body material	Connections	Size
KEA43	Cast steel	Flanged ASME 150 and ASME 300	6" and 8"
KEA63	Stainless steel	Flanged ASME 150 and ASME 300	6" and 8"
KEA73	SG iron	Flanged ASME 125 and ASME 250	6" and 8"

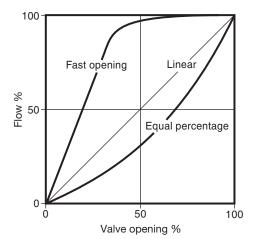


TI-P378-02 CH Issue 4

Technical data

Plug desig	n		Parabolic
	Metal-to-met	tal	Class IV
Leakage	Soft seal	Unbalanced	Class VI
	Soft Seal	Balanced	Class IV
Rangeabilit	ty		50:1
Travel	6" and 8"		2¾"

Typical flow characteristic curves

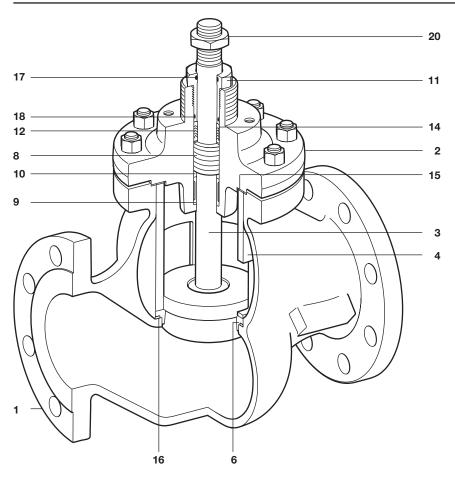


Local regulations may restrict the use of this product to below the conditions quoted.

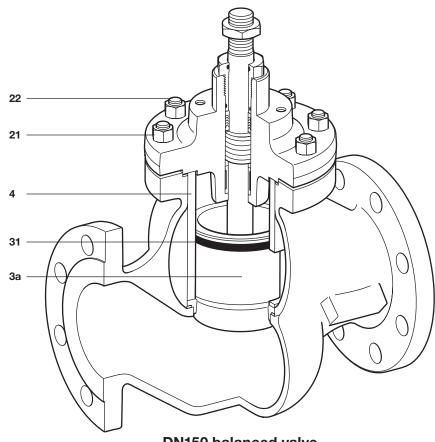
In the interests of development and improvement of the product, we reserve the right to change the specification without notice.

Materials

Туре	No.	Part		Material			
	1	Body		Cast steel	ASTM A216 WCB		
KEA43	2 Bonnet		Cast steel	ASTM A216 WCB			
KE 4 00	1	Body		Stainless steel	ASTM A351 CF8M		
KEA63	2	Bonnet		Stainless steel	ASTM A351 CF8M		
	1	Body		SG iron	ASTM A395		
KEA73	2	Bonnet		SG iron	ASTM A395		
	3	Plug and stem assemb	ly	Stainless steel			
	4	Cage	<u> </u>	Stainless steel			
	6	Valve seat ring		Stainless steel			
	9	Bearing		Stellite			
	10	Spacer		Stainless steel	Stainless steel		
	11	Gland nut		Stainless steel	Stainless steel		
	14	Washer		Stainless steel	Stainless steel		
	15	Bonnet gasket		Stainless steel / graphi	Stainless steel / graphite		
All versions	16	Seat gasket		Stainless steel / graphi	Stainless steel / graphite		
	20	Stem nut		Stainless steel	Stainless steel		
			KEA43	Carbon steel	ASTM A194 2H		
	21	Standard bonnet nut	KEA63	Stainless steel	B8M2		
			KEA73	Carbon steel	ASTM A194 2H		
			KEA43	Alloy steel	ASTM A193 B7		
	22	Standard stud	KEA63	Stainless steel	B8M		
			KEA73	Alloy steel	ASTM A193 B7		
	8	Spring		Stainless steel			
PTFE gland	12	Chevron packing set		PTFE	PTFE		
versions	17	Stem 'O' ring		Viton	Viton		
	18	Bonnet 'O' ring		Viton	Viton		
High temperature gland versions	26	Gland packing		Graphite			
	3a	Plug and stem assemb	ly	Stainless steel			
Balanced versions	4	Cage		ENP / stainless steel			
	31	Balanced seal		Graphite			

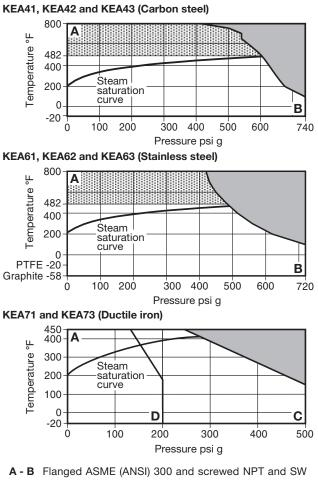


DN150 unbalanced valve



DN150 balanced valve

Pressure/temperature limits



A - C Flanged ASME (ANSI) 250 and screwed NPT and SW

A - D Flanged ASME (ANSI) 125

The product **must not** be used in this region.

Graphite stem sealing is required for use in this region

- Notes:
- 1. Where the process fluid temperature is sub-zero and the ambient temperature is below +5°C, the external moving parts of the valve and actuator must be heat traced to maintain normal operation.
- 2. When selecting a valve with a bellows sealed bonnet, the pressure/temperature limits of the bellows must be read in conjunction with the valve pressure/temperature limits shown above.
- 3. As standard the KEA, KFA, KLA series two-port control valves are supplied with the PTFE stem sealing option.

KFA4		ASME (ANSI) 150			
		ASME (ANSI) 300			
KEA6_		ASME (ANSI) 300			
KFA7		ASME (ANSI) 125			
112/11_		ASME (ANSI) 250			
KFA4	ASME (ANSI) 150	276 psi g @ 100°F			
	ASME (ANSI) 300	740 psi g @ 100°F			
KEA6	ASME (ANSI) 150	275 psi g @ 100°F			
	ASME (ANSI) 300	720 psi g @ 100°F			
KFA7	ASME (ANSI) 125	200 psi g @ 150°F			
112/11_	ASME (ANSI) 250	500 psi g @ 150°F			
KEA4_		800°F			
KEA6_		800°F			
KEA7_		450°F			
KEA4_		-20°F			
KEA6_		-58°F			
KEA7_		-20°F			
Standar	d packing PTFE chevr	on 482°F			
PTFE so	ft seat (G)	392°F			
PEEK seat (K) 482°F					
Graphite	e packing (H)	800°F			
Extended bonnet (E) with PTFE chevron 482°F					
Extende	d bonnet (E) with grap	ohite packing 800°F			
Bellows	(B)	570°F			
Bellows	(C)	750°F			
Bellows	(D)	570°F			
KEA4_		-20°F			
KEA6	PTFE packing	-20°F			
	Graphite packing	-58°F			
KEA7_		-20°F			
See rele	vant actuator Technic	al Information sheet			
KEA4_		1100 psi g			
KEA6		1100 psi g			
1(2/10_					
KEA7_	ASME (ANSI) 125	300 psi g			
	KEA7_ KEA4_ KEA4_ KEA6_ KEA7_ KEA4_ KEA4_ KEA4_ KEA4_ KEA4_ Standard PTFE so PEEK se Graphite Extende Bellows Bellows Bellows Bellows Bellows Bellows See rele	KEA6_ KEA7_ KEA4_ ASME (ANSI) 150 ASME (ANSI) 300 KEA6_ ASME (ANSI) 150 KEA6_ ASME (ANSI) 150 KEA7_ ASME (ANSI) 150 KEA7_ ASME (ANSI) 150 KEA7_ ASME (ANSI) 125 KEA4_ KEA6_ KEA4_ KEA6_ KEA4_ KEA6_ KEA7_ Standard packing PTFE chevr PTFE soft seat (G) PEEK seat (K) Graphite packing (H) Extended bonnet (E) with PTF Extended bonnet (E) with grap Bellows (B) Bellows (D) KEA4_ KEA6_ PTFE packing KEA4_ Graphite packing KEA4_ See relevant actuator Technic			

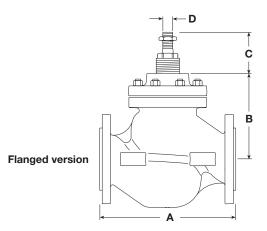
hydraulic testing is to be done.

Size				6"	8"
Travel				2	93/4"
			Equal %	433	679
	Full port		Linear	456	749
			Fast opening	456	749
		Trim 1	Equal %	336	433
Trim		Irim I	Linear	336	433
	Reductions	Trim 2	Equal %	154	271
	neulolions		Linear	154	271
			Equal %	120	191
		Trim 3	Linear	120	191
	Full port		Linear	351	604
Low noise trim		Trim 1	Linear	298	535
	Reductions	Trim 2	Linear	234	410
		Trim 3	Linear	178	310

Cvs values

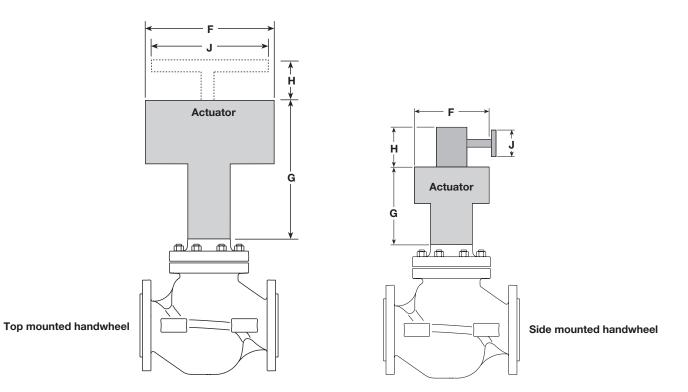
		A			Weight		ight
Valve size	ASME 125 and 150	ASME 250 and 300	В	С	D	Balanced	Unbalanced
6"	17¾"	185⁄8"	11"	47⁄8"	M30	286	312
8"	21¾"	22¾"	13½"	47⁄8"		462	486

Dimensions / weights for the SPIRA-TROL (approximate) in inches and lbs



Dimensions / weights for the PN actuator range (approximate) in inches and lbs

Actuator range	F	G	н	J	Weight	
					Actuator	With handwheel
PN1600 and PN2600	185⁄16"	46"	-	-	339	+ 103
PN9400 and variants	201⁄2"	-	28¼"	-	583	+ 116
TN2277E and variants	21"	34"	13"	13"	561	+ 103
TN2277NDA and variants	21"	34"	-	-	475	-



Dimensions / weights for the EL actuator (approximate) in inches and Ibs

Actuator range	F	G	Weight
EL565_	8¾"	31¾"	97

Spare parts - SPIRA-TROL

(unbalanced valve) The spare parts available are shown in solid outline. Parts drawn in broken line are not supplied as spares.

Note: When placing an order for spare parts please specify clearly the full product description as found on the label of the valve body, as this will ensure that the correct spare parts are supplied.

Available spares - KEA, KFA and KLA

Gasket set		B, G
Stem seal	PTFE chevrons	С
kits	Graphite packing	C2
PTFE to Grap	C1	
	 Equal percentage trim (No gaskets supplied) 	D, E
Plug stem and seat kit	Fast opening trim (No gaskets supplied)	D1, E
	Linear trim (No gaskets supplied)	D2, E
PFTE soft sea	al	н
Soft seat con	version kit	J

* Specify if reduced trim.

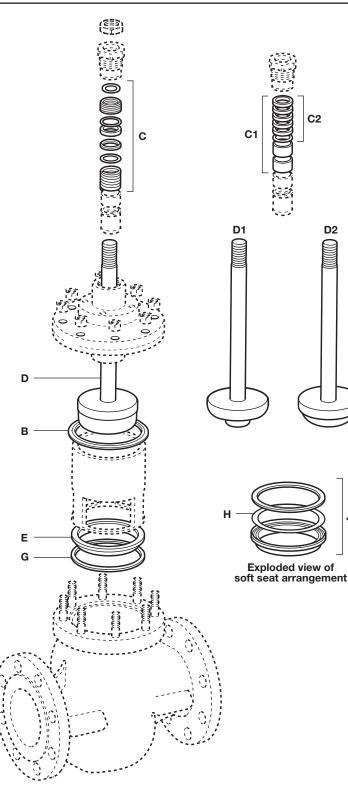
How to order spares

Always order spares by using the description given in the column headed 'Available spares', and state the size and type of valve including the full product description of the product.

Example: 1 - PTFE stem seal kit for a Spirax Sarco 6" SPIRA-TROL two-port KEA43 PTSUSS.2 C_V 433 control valve.

How to fit spares

Full fitting instructions are given in the Installation and Maintenance Instructions supplied with the spare.



C2

D2

J

Spare parts - SPIRA-TROL

(balanced) The spare parts available are shown in solid outline. Parts drawn in broken line are not supplied as spares.

Note: When placing an order for spare parts please specify clearly the full product description as found on the label of the valve body, as this will ensure that the correct spare parts are supplied.

Available spares - KEA, KFA and KLA

Gasket set		A, B, G
Stem seal	PTFE chevrons	С
kits	Graphite packing	C2
PTFE to Grap	hite conversion kit	C1
	 Balanced equal percentage trim (No gaskets supplied) 	A, D, E
Plug stem and seat kit	Balanced fast opening trim (No gaskets supplied)	A, D1, E
	Balanced linear trim (No gaskets supplied)	A, D2, E
PFTE soft sea	н	
Soft seat con	J	
One shift if we sho	and during	

* Specify if reduced trim.

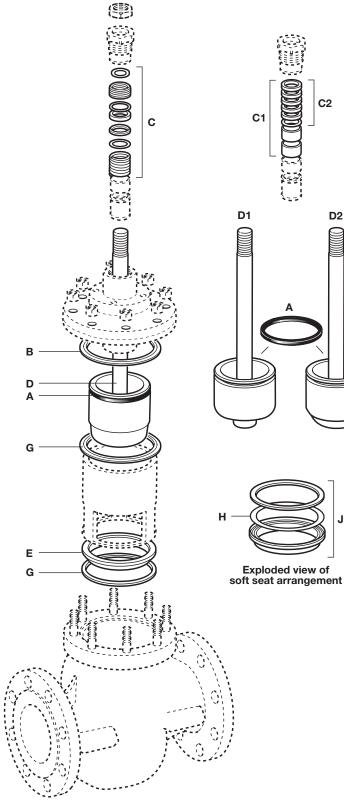
How to order spares

Always order spares by using the description given in the column headed 'Available spares', and state the size and type of valve including the full product description of the product.

Example: 1 - PTFE stem seal kit for a Spirax Sarco 6" SPIRA-TROL two-port KEA43 PTSBSS.2 $\rm C_V$ 433 control valve.

How to fit spares

Full fitting instructions are given in the Installation and Maintenance Instructions supplied with the spare.



SPIRA-TROL	selection	guide:
------------	-----------	--------

Valve size	6" and 8"	6"
Valve series	K = K series 2-port control valve	К
	E = Equal percentage (not available for low noise option)	
Valve characteristic	F = Fast opening (not available for low noise option)	E
	L = Linear	
Design code	A = ASME	Α
	T = Flow over	
Flow direction	Blank = Flow under	
De de material	4 = Carbon steel	
Body material	6 = Stainless steel	4
	7 = SG iron	
Connections	3 = Flanged	3
Stom cooling	P = PTFE	Р
	H = Graphite	
	T = 431 stainless steel	
Seating	G = PTFE soft seat	Т
	W = 316L with stellite 6 facing	
Type of trim	S = Standard trim	S
	P = Low noise cage (Linear balanced trim only)	
E Equal percentage (not available for low noise option) Valve characteristic F F ast opening (not available for low noise option) L = Linear Design code A = A = ASME T = Flow over Flow direction Blank = Blank = Flow under 4 = Carbon steel 6 = Stainless steel 7 = SG iron Connections 3 = P PTFE Stem sealing H = H = Graphite T = 431 stainless steel Seating G = W = 316L with stellite 6 facing We of trim S =	U	
	U = Unbalanced	
Bonnet type	S = Standard	S
Bolting	S = Standard	S
	H = High temperature	
Series	2 = .2	.2
C _{vs}	To be specified	C _{VS} 433
Connection type	To be specified	ASME 150

Selection example:

6" - K E A 4 3 P T S U S S .2 - C _{VS} 433 - ASME 150				-															
	6"	-	К	Е	А	4	3	Р	Т	S	U	S	S	.2	-	1 Cive 433	-	ASME 150	

How to order

Example: 1 off Spirax Sarco 6" SPIRA-TROL KEA 43PTSUSS.2 Cvs 433 two-port control valve having flanged ASME 150 connections.