

spirax sarco

TI-P078-01 CH Issue 8

KX31, KX33, KY31 and KY33 ISO 9001

Cast Iron Self-acting Control Valves

Description

The KY31 and KY33 incorporate a pressure balancing bellows, which enables the valve to operate against higher differential pressures.

Available types

KX31	Normally closed with screwed connections.
KX33	Normally closed with flanged connections.
KY31	Normally closed with balancing bellows and screwed connections.
KY33	Normally closed with balancing bellows and flanged connections

Optional extras

Fixed bleed bypass on DN15 to DN50 valves for water systems:

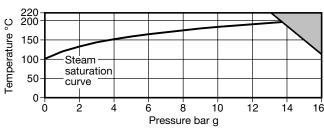
KX31B, KX33B, KY31B and KY33B
The 'B' denotes the internal fixed bleed, if requested.

These products fully comply with the requirements of the European Pressure Equipment Directive 97/23/EC and carry the **(** mark when so required.

Certification

As standard these products are available with a manufacturers' Typical Test Report. **Note:** All certification/inspection requirements must be stated at the time of order placement.

Pressure / temperature limits



The product **must not** be used in this region.

Body design conditions	PN16
Maximum design pressure	16 bar g @ 120°C
Maximum design temperature	220°C @ 13 bar g
Minimum design temperature	-10°C
Maximum operating temperature	220°C
Minimum operating temperature	0°C
Note: For lower operating temperatures	consult Spirax Sarco

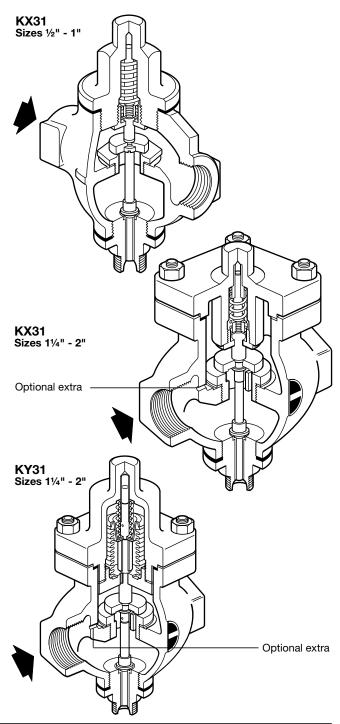
	Size	DN15	DN20	DN25	DN32	DN40	DN50
Maximum	KX31	12.0	7.0	3.5	2.3	1.7	1.1
differential	КХЗЗ	12.0	7.0	3.5	2.3	1.7	1.1
pressure	KY31	-	-	-	9.0	8.2	6.9
bar	KY33	-	-	-	9.0	8.2	6.9

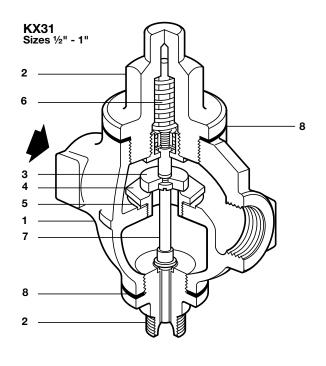
Designed for a maximum cold hydraulic test pressure of 24 bar g

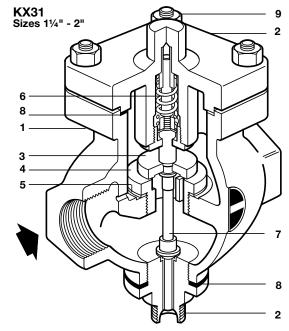
Sizes and pipe connections KX31 ½", ¾", 1", 1¼", 1½" and 2" KY31 1¼", 1½" and 2".

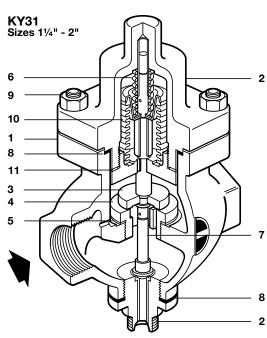
Screwed BSP (BS 21 parallel) or NPT. **KX33** DN15, DN20, DN25, DN32, DN40 and DN50 **KY33** DN32, DN40 and DN50.

Flanged EN 1092 PN16 and BS 10 Table F.









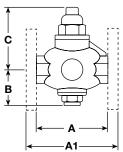
Materials

No	. Part		Material	
1	Body		Cast iron	DIN 1691 GG25
2	Bonnet		Cast iron	DIN 1691 GG25
3	Valve head		Stainless steel	BS 970 431 S29
4	Valve seat ring		Stainless steel	BS 970 431 S29
5	Valve seat gasket	DN15 - DN25	Mild steel	BS 1449 CS 4
3	valve seat gasket	DN32 - DN50	Reinforced exfoliated graphite	
6	6 Return spring		Stainless steel	BS 2056 302 S 26
7	7 Stem		Brass	BS 2874 CZ 121
8	Bonnet gaskets		Reinforced exfoliated graphite	
9	Bonnet studs		Steel	BS 4439 Gr. 8.8
3	Bonnet nuts	DN32 - DN40	M10	BS 3692 Gr. 8
	Donnet nuts	DN50	M12	BS 3692 Gr. 8
10	10 Bellows		Phosphor bronze	EN 12449 Cu Sn 6
11 Bellows gasket Reinforced exfoliated graphite				

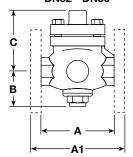
Dimensions/weights (approximate) in mm and kg

	NPT / BSP	PN16	BS 10 'F'						Weight	
Size	Α	A1	A1	В	С	C1	KX31	KX33	KY31	KY33
DN15 -1/2"	90	130	130	68	106	-	1.5	3.4	-	-
DN20 - ¾"	104	150	147	68	106	-	1.8	4.4	-	-
DN25 -1"	136	160	157	80	108	-	3.3	5.8	-	-
DN32 - 11/4"	144	180	180	80	112	154	5.3	8.9	6.1	9.2
DN40 - 1½"	150	200	200	90	112	154	6.4	11.1	7.3	11.3
DN50 -2"	180	230	230	100	112	154	7.9	13.1	9.0	13.5

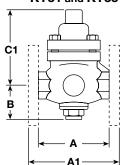
KX31 and KX33 DN15 - DN25



KX31 and KX33 DN32 - DN50



KY31 and KY33



K_V values

DN	15	20	25	32	40	50
Κ _V	2.90	4.64	9.80	16.48	23.70	34.0
For conversion:		C _V (UK) = K _V x	0.963C _V	(US) = K	v x 1.156

Capacities

For saturated steam sizing capacities see TI-GCM-08. For water valve sizing capacities see TI-GCM-09.

Safety information, installation and maintenance For full details see the Installation and Maintenance Instructions (IM-S21-01) supplied with the product.

Installation note: The valve should be fitted in a horizontal line with the actuator vertically below the pipeline.

How to order Example: 1 off Spirax Sarco 2" KY31 self-acting control valve having screwed BSP connections.

Spare partsThe spare parts available are shown in solid outline. Parts drawn in broken line are not supplied as spares.

Available spares

KX31 and KX33	Valve and seat assembly	A1, D1, E, J, F, L1
	Cat of all populate (DN25)	L1, L2, E
	Set of all gaskets (DN32 - DN5	50) E, L1, L2, B, U, C
10.00	Set of bonnet studs and nuts (set of 4) S
KY31	Valve and seat assembly	A1, B, C, D1, E, L1, U
	Bellows and seat assembly	H, G, L1, B, C, U, J
and KY33	Set of all gaskets	B, C, U, E, G, L1, L2
11100	Set of bonnet studs and nuts (set of 4) S

How to order spares

Always order spares by using the description given in the column headed 'Available spares' and state the size and type of valve. **Example:** 1 - Valve and seat assembly for a Spirax Sarco DN40 KY33 self-acting control valve.

