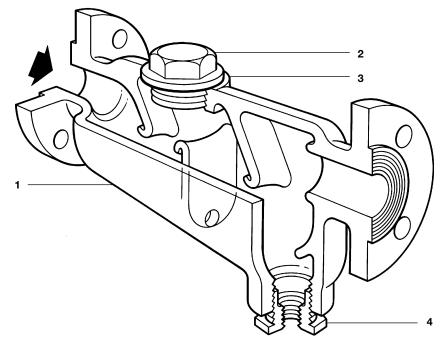




Cert. No. LRQ 0963008 ISO 9001

spirax sarco

SG Iron **Separator (Flanged)** ST Issue 9



Description

The S13 separator is an SG iron baffle type separator used for the removal of entrained liquids in steam, compressed air or gas systems. The fitting of insulation jackets will increase the performance of the separator.

This product fully complies with the requirements of the European Pressure Equipment Directive 97/23/EC.

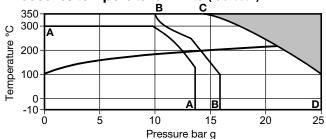
This product is available with a manufacturers' Typical Test Report. Note: All certification/inspection requirements must be stated at the time of order placement.

Sizes and pipe connections
DN40, DN50, DN65, DN80, DN100, DN125, DN150 and DN200.
Flanged EN 1092 PN16 and PN25 with screwed BSP drain.
Flanged JIS/KS 10K with screwed BSP drain. Flanged JIS/KS 20K with screwed BSP drain - DN40, DN50, DN65 and DN200 only.

Materials

No.	Part	Material			
1	Body	SG iron	DIN 1693 GGG40 ASTM A395		
2	Plug	Carbon steel	1.0460 (C22.8)		
3	Gasket	Reinforced exfoliated graphite			
4	Drain reducing bush	Forged carbon ste	el ASTM A105		

Pressure/temperature limits (ISO 6552)



The product **must not** be used in this region.

Flanged JIS 10K

A - A B - B

B - B Flanged EN 1092 PN16 B - C - D Flanged EN 1092 PN25 and JIS 20K

Note: S13 flanged type separators may be supplied with a lower pressure rating than that cast into the body. Reference should be made to the appropriate operating chart to determine the actual product limitations.

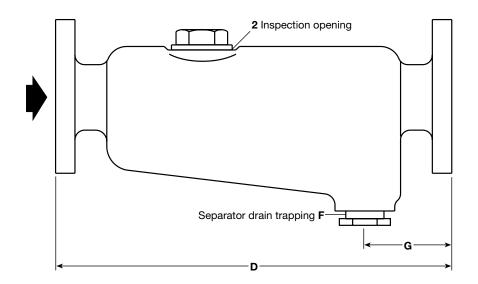
•					
Body design conditions PN25					
PMA	Maximum allowable pre	25 bar g @ 100°C			
TMA	Maximum allowable ten	350°C @ 14 bar g			
Minimu	m allowable temperature	-10°C			
PMO	Maximum operating pressure for saturated	JIS/KS 10K	12.3 bar g		
		PN16	13.7 bar g		
	steam service	PN25 and JIS/	KS 20K 21.3 bar g		
TMO	Maximum operating temperature		350°C @ 14 bar g		
Minimum operating temperature -10°C					
Note: For lower operating temperatures consult Spirax Sarco					
Dooland	ed for a maximum cold	JIS/KS 10K	20.4 bar g		
•	ic test pressure of:	PN16	24.0 bar g		
nyaraano toot producti on.		PN25 and JIS/	KS 20K 37.5 bar g		

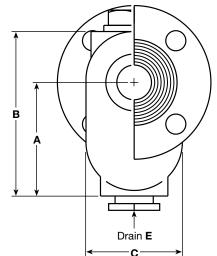
Dimensions, weight and volumes (approximate) in mm, kg and litres

Size	Α	В	С	D	Е	F	G	Weight	Volume
DN40	111	156	89	365	1/2"	1"	94	14	1.6
DN50	146	205	117	456	1/2"	1"	98	25	3.2
DN65	178	249	146	406	3/4"	11/2"	98	28	4.6
DN80	178	252	152	483	1"	11/2"	98	36	6.5
DN100	223	315	197	692	1"	11/2"	118	60	13.5
DN125	226	397	381	706	1"	11/2"	121	128	38.5
DN150	226	397	381	706	1"	11/2"	121	130	42.5
DN200	308	502	426	762	1½"	11/2"	140	190	68.0

Recommended tightening torques

Item	Size	o m	N m	
	DN40	46 A/F	M56	150 - 165
	DN50	46 A/F	M56	150 - 165
	DN65	46 A/F	M56	150 - 165
2	DN80	60 A/F	M72	190 - 210
2	DN100	60 A/F	M72	190 - 210
	DN125	60 A/F	M72	190 - 210
	DN150	60 A/F	M72	190 - 210
	DN200	60 A/F	M72	190 - 210





Safety information, installation and maintenanceFor full details see the Installation and Maintenance Instructions (IM-P023-55) supplied with the product.

Install in a horizontal pipeline with the drain directly below. **Note:** To ensure that any separated liquid is drained away quickly, a suitable liquid drainer or steam trap must be connected to the drain connection 'E' - consult Spirax Sarco for further details.

This product is recyclable. No ecological hazard is anticipated with the disposal of this product, providing due care is taken.

How to order

Example: 1 off DN50 Spirax Sarco S13 separator with SG iron body having flanged EN 1092 PN16 connections.