

TI-P133-86 ST Issue 1

Description

The M21HTi is a reduced bore ball valve, with a single piece body, having ISO mounting as standard. As a main feature the valve has a special ball which has received a surface hardening and also benefits from having Virgin PEEK seats.

The M21HTi can be used on applications that use steam and other industrial fluids for services ranging from vacuum to the higher temperatures and pressures. The M21HTi has been designed for use as an isolating valve, not a control valve.

Available types

M21HTi2 ISO	Zinc plated carbon steel body, Virgin PEEK seats.
M21HTi3 ISO	Stainless steel body, Virgin PEEK seats.

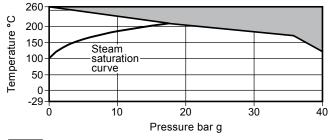
Standards

This product fully complies with the requirements of the European Pressure Equipment Directive 97/23/EC and carries the **(** ϵ mark when so required.

Certification

This product is available with certification to EN 10204 3.1. **Note:** All certification/inspection requirements must be stated at the time of order placement.

Pressure/temperature limits



The product **must not** be used in this region.

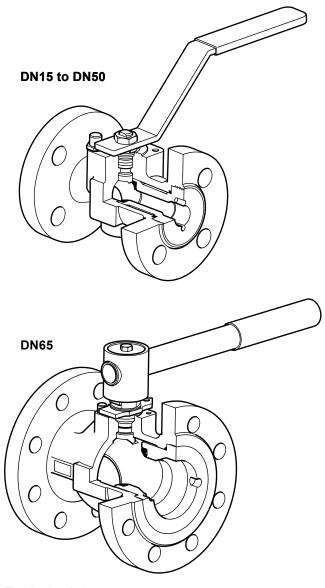
Body d	esign conditions	PN40
PMA	Maximum allowable pressure	40 bar g @ 120°C
TMA	Maximum allowable temperature	260°C @ 0 bar g
Minimu	im allowable temperature	-29°C
PMO	Maximum operating pressure for saturated steam service	17.5 bar g
ТМО	Maximum operating temperature	260°C @ 0 bar g
Minimu	im operating temperature	-29°C
Note:	For lower operating temperatures	consult Spirax Sarco
ΔΡΜΧ	Maximum differential pressure is	limited to the PMO
Design	ed for a maximum cold hydraulic tes	t pressure of 60 bar g

Sizes and pipe connections

DN15, DN20, $\bar{D}N25,$ DN32, DN40, DN50, DN65, DN80, DN100 and DN150

Standard flange: EN 1092 PN40

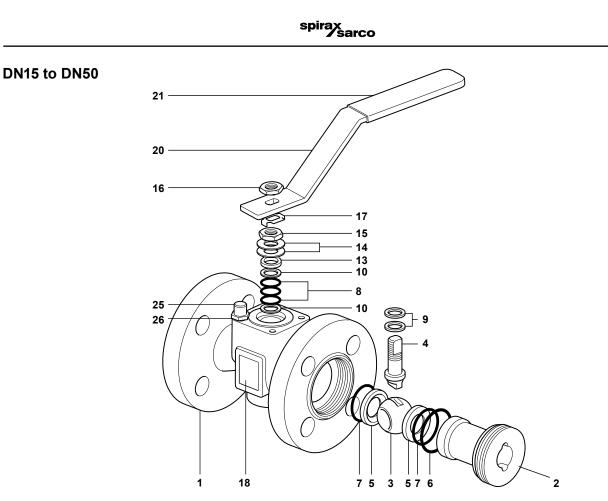
- Face-to-face dimensions:
- DN15 to DN100 according to DIN 3202 F4.
- DN25 to DN150 according to BS 2080.



Technical data

Flow characteristic	Modified linear
Port	Reduced bore
Leakage test procedure to	o ISO 5208 (Rate A)/EN 12266-1 (Rate A)
Antistatic device	Complies with ISO 7121 and BS 5351

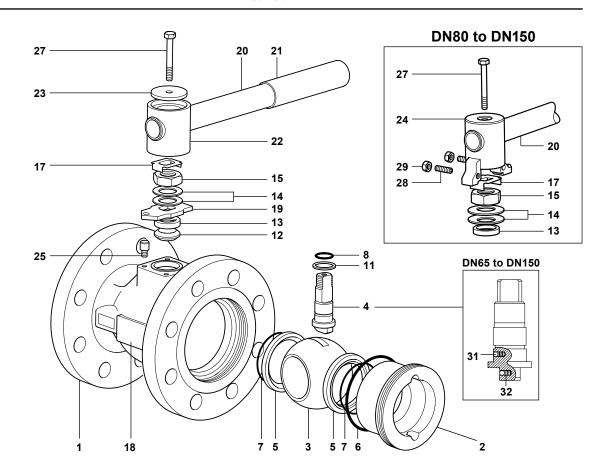
First for Steam Solutions



Materials

No.	Part		Material	
1	Body	M21HTi2 ISO	Zinc plated carbon steel	ASTM A216 WCB
•	БОЦУ	M21HTi3 ISO	Stainless steel	ASTM A351 CF8M
<u> </u>	Insert	M21HTi2 ISO	Zinc plated carbon steel	SAE 1040
2	insen	M21HTi3 ISO	Stainless steel	AISI 316
3	Ball		Stainless steel	AISI 316 hardened surface
4	Stem		Stainless steel	AISI 316 / AISI 420
5	Seats		PEEK	Virgin
6	Insert gasket		Graphite	
7	Seat 'O' ring		EPDM	Geothermal
8	Stem seals		Graphite	
9	Stem seals		PEEK	Virgin
10	Stem seals		Stainless steel	AISI 304
13	Separator		Zinc plated carbon steel	SAE 1010
14	Belleville washer		Stainless steel	AISI 301
15	Gland nut		Zinc plated carbon steel	SAE 1010 / SAE 12L14
16	Upper stem nut		Zinc plated carbon steel	SAE 1010 / SAE 12L14
17	Locking plate		Stainless steel	AISI 304
18	Name-plate		Stainless steel	AISI 430
20	Lever		Zinc plated carbon steel	SAE 1010
21	Grip		Vinyl	
25	Stop screw		Zinc plated carbon steel	SAE 12L14
26	Split lock washer		Stainless steel	AISI 304





Materials

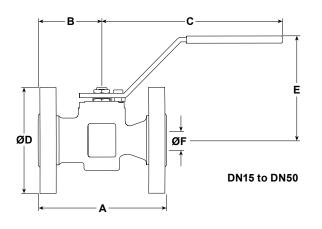
No.	Part		Material	
1	Body	M21HTi2 ISO	Zinc plated carbon steel	ASTM A216 WCB
1	Бойу	M21HTi3 ISO	Stainless steel	ASTM A351 CF8M
<u>`</u>	Incort	M21HTi2 ISO	Zinc plated carbon steel	SAE 1040
2	Insert	M21HTi3 ISO	Stainless steel	AISI 316
3	Ball		Stainless steel	AISI 316 hardened surface
4	Stem		Stainless steel	AISI 316 / AISI 420
5	Seats		PEEK	Virgin
6	Insert gasket		Graphite	
7	Seat 'O' ring		EPDM	Geothermal
8	Stem seal		EPDM	Geothermal
11	Lower stem seal		PEEK	Virgin
12	Upper stem packing		Graphite	
13	Separator		Zinc plated carbon steel	SAE 1010
14	Belleville washer		Stainless steel	AISI 301
15	Gland nut		Zinc plated carbon steel	SAE 1010 / SAE 12L14
17	Locking plate		Stainless steel	AISI 304
18	Name-plate		Stainless steel	AISI 430
19	Stop plate with indicator	DN65 only	Zinc plated carbon steel	SAE 1010
20	Lever		Zinc plated carbon steel	SAE 1010
21	Grip		Vinyl	
22	Adaptor	DN65 only	Zinc plated SG iron	
23	Adaptor plate	DN65 only	Zinc plated carbon steel	SAE 1010
24	Adaptor with indicator	DN80 to DN150	Zinc plated SG iron	
25	Stop screw	DN80 to DN150	Zinc plated carbon steel	SAE 12L14
27	Adaptor screw		Zinc plated carbon steel	Grade 5
28	Stop screw	DN80 to DN150	Carbon steel	
29	Adaptor hex. nut	DN80 to DN150	Zinc plated carbon steel	
31	Antistatic device ball		Stainless steel	AISI 302
32	Antistatic device spring		Stainless steel	AISI 301

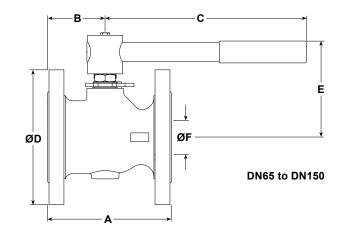
PN40 DIN 3202 F4 flanges											
Size	Α	В	С	D	Е	F	Weight				
DN15	115	57	162	95	95	13	2.5				
DN20	120	60	162	105	95	13	3.2				
DN25	125	62	162	115	101 19		4.0				
DN32	130	65	182	140	106	25	5.5				
DN40	140	70	186	150	118	30	6.9				
DN50	150	75	186	165	123	37	9.3				
DN65	170	79	278	185	144	50	13.4				
DN80	180	91	417	200	157	57	17.7				
DN100	190	98	517	235	172	75	25.0				
DN150	-	-	-	-	-	-	-				

Dimensions/weights (approximate) in mm and kg

PN40 BS 2080 flanges

11140 00											
Size	Α	В	С	D	Е	F	Weight				
DN15	-	-	-	-	-	-	-				
DN20	-	-	-	-	-	-	-				
DN25	165	62	162	115	101	19	4.2				
DN32	178	65	182	140	106	25	5.9				
DN40	190	70	186	150	118	30	7.4				
DN50	216	75	186	165	123	37	10.2				
DN65	241	79	278	185	144	50	14.9				
DN80	283	91	417	200	157	57	20.2				
DN100	305	98	517	235	172	75	29.4				
DN150	403	130	700	300	205	100	56.9				





Ky values

DN	15	20	25	32	40	50	65	80	100	150
Kv	10	10	30	40	81	103	197	248	581	735
_										

For conversion $C_V (UK) = K_V \times 0.963$ $C_V (US) = K_V \times 1.156$

Operating torque (N m)

DN	15	20	25	32	40	50	65	80	100	150
Nm	15	15	20	25	35	60	100	120	170	400

Note: The torque figures shown are for a valve that is frequently operated at the maximum operating pressure. Valves that are subject to long static periods, may require a greater break-out torque.

Safety information, installation and maintenance

For full details see the Installation and Maintenance Instructions supplied with the product.

How to order

Specify	Body material	2 :	Zinc plated carbon steel
opeeny	Body material	3 =	Stainless steel

Example: 1 off Spirax Sarco DN50 M21HTi2 ISO ball valve having flanged EN 1092 PN40 connections. Face-to-face according to BS 2080.

Optional extras:

- Self-venting ball.

- Extended stems to allow full insulation: 50 mm (2") for the DN15 to DN50 and 100 mm (4") for the DN15 to DN150.
- Lockable handle.
- 100 mm extended stem with lockable handle.

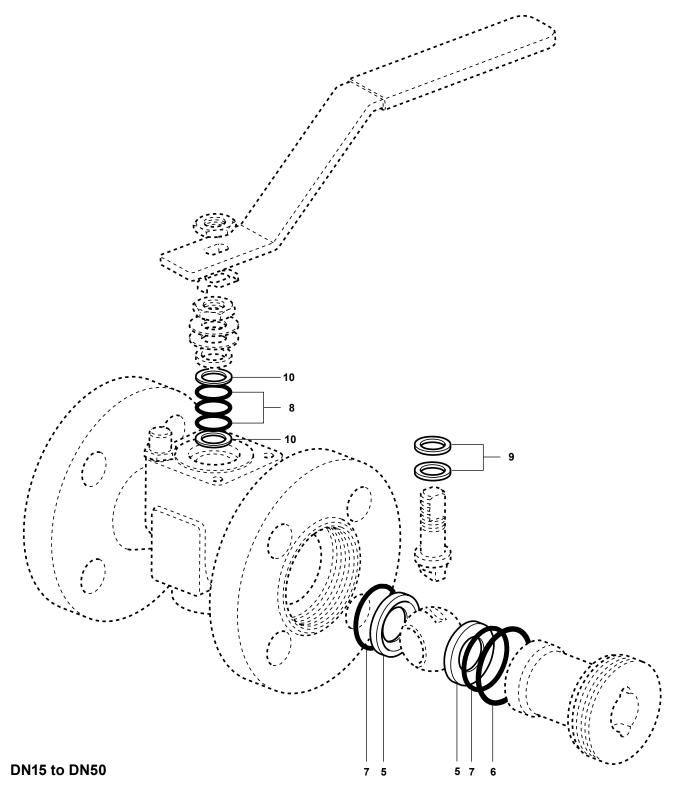
DN15 to DN50 - Spare parts (see page 6 for sizes DN65 - DN150) The spare parts available are shown in solid outline. Parts drawn in broken line are not supplied as spares.

Available spares

Seats, insert gasket, seat 'O' rings and stem seals	5, 6, 7, 8, 9, 10
---	-------------------

How to order spares

Always order spares by using the description given in the column headed 'Available spares' and state the size and type of ball valve. **Example:** 1 set of seats, insert gasket, seat 'O' rings and stem seals for a Spirax Sarco DN50 flanged PN40 M21HTi2 ball valve.



DN65 to DN150 - Spare parts (see page 5 for sizes DN15 - DN50) The spare parts available are shown in solid outline. Parts drawn in broken line are not supplied as spares.

Available spares

Seats, insert gasket, seat 'O' ring, stem 'O' ring, lower stem seal and upper stem packing	5, 6, 7, 8, 11, 12

How to order spares

Always order spares by using the description given in the column headed 'Available spares' and state the size and type of ball valve. **Example:** 1 set of seats, insert gasket, seat 'O' ring, stem 'O' ring, lower stem seal and upper stem packing for a Spirax Sarco DN50 flanged PN40 M21HTi2 ball valve.

